


Based in Kent TN17 The design is based on a straight forward barn but has a curve in the roof which is totally unique and unusual. The house is surrounded by fields and woodland - there are no other properties visible from the house. The main window overlooks a large pond with woodland behind. The interior is finished to a high standard and is ready for use as a location. The main open plan space includes kitchen, sitting room and dining room. There is parking for approx. 8 vehicles on site.

























020 7482 1555
















020 7482 1555











020 7482 1555

