
A classic wide Victorian house within walking distance of Hampstead Heath. Open plan raised ground floor with kitchen, dining area and drawing room. Master bedroom and en-suite. Top floor comprises of a funky chill-out space, complete with an additional small kitchen, which can be booked independently (see Chilled Penthouse Pad) or as part of the main house. A variety of other rooms are also available for wardrobe / storage / hair and make-up / green room.





































CAROLHAYES

020 7482 1555


















CAROLHAYES

020 7482 1555









020 7482 1555

