

12,500sq ft location on the edge of the Essex countryside, close to Southend City Centre (45/55min train journey from the city of London) The house has a big driveway suitable for large vehicles including lorries and 20+ cars. We also have an agreement with the local pub round the corner (2min walk) to offer their large carpark for additional parking, should the front of the house need to be kept clear (paid at a separate day rate). The garden of the house is approximately 2 acres. There is a blue hard surface tennis court, pool house and 30ft x 30ft heated pool. The pool house is often used as a crew base when not used for set as it has a self contained kitchen area and bathroom. The hallway of the house expands some 60ft and includes a galleried balcony. The house has a natural flow on the ground floor where rooms connect from one to the other on both sides which is helpful for filming projects. The house is part of a personal renovation ies and as such more room are either being designed or are propyrer the coming months/years which can RESOLUTION OF THE COMMING MICHAEL WITHOUT OF THE RESOLUTION OF THE interiors side. The basement home cinema and gym are








CAROLHAYES





CAROLHAYES






12,500sq ft location on the edge of the Essex countryside, close to Southend City Central 5.55 Ni tair jou bey find the city of London) The house has a big driveway suitable for large vehicles including lorries and 20+ cars. We also have an agreement with the local pub round the corner (2min walk) to offer their large carpark for additional parking, should the front of the house need to be kept clear (paid at a separate day rate). The garden of the house is approximately 2 acres. There is a blue hard surface tennis court, pool house and 30ft x 30ft heated pool. The pool house is often used as a crew base when not used for set as it has a self


www.carolhayesmanagement.co.uk





CAROLHAYES











CAROLHAYES






CAROLHAYES



















CAROLHAYES

020 7482 1555

12,500sq ft location on the edge of the Essex countryside, close to Southend City Centra (5.55 it tair jour ex) from the city of London) The house has a big driveway suitable for large vehicles including lorries and 20+ cars. We also have an agreement with the local pair ound the corner (2min walk) to offer their large carpark for additional parking, should the front of the house need to be kept clear (paid at a separate day rate). The garden of the house is approximately 2 acres. There is a blue hard surface tennis court, pool house and 30ft x 30ft heated pool. The pool house is often used as a crew base when not used for set as it has a self

www.carolhayesmanagement.co.uk





CAROLHAYES





CAROLHAYES



CAROLHAYES